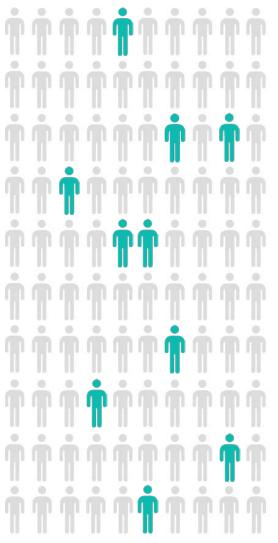
COVID-19NOVEL CORONAVIRUS **Protecting Manitobans:** December Update Manitoba



CURRENT STATE





COVID's impact in Manitoba

17,107

Total Positive Cases



Total Tested

1,094

Total Hospitalized

204

Total ICU Stays

333

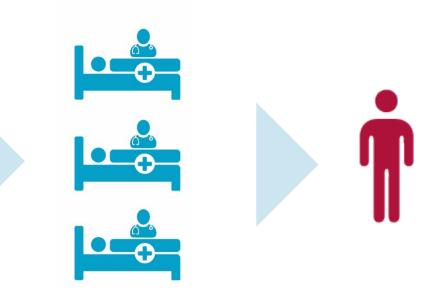
Total Deaths

Information up to November 30, 2020



How COVID-19 Affects Us



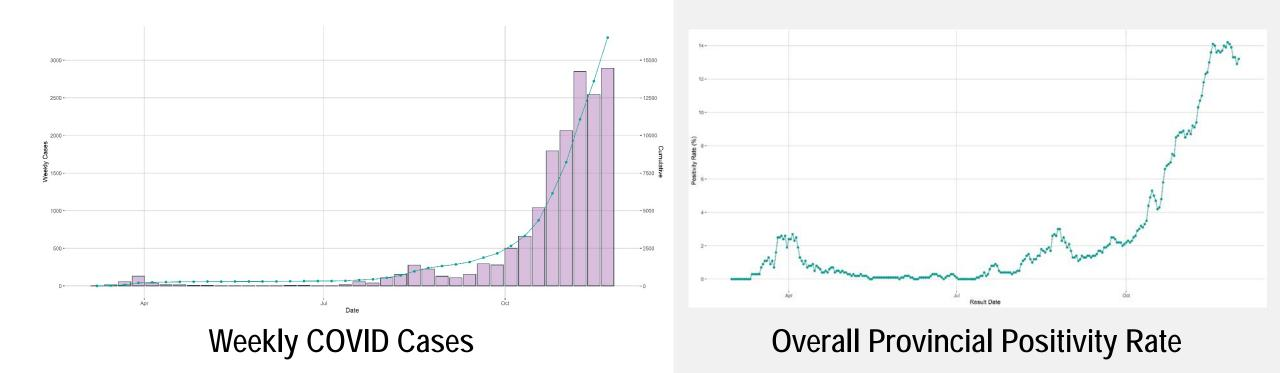


48 Cases

3 Hospitalizations 1 Death

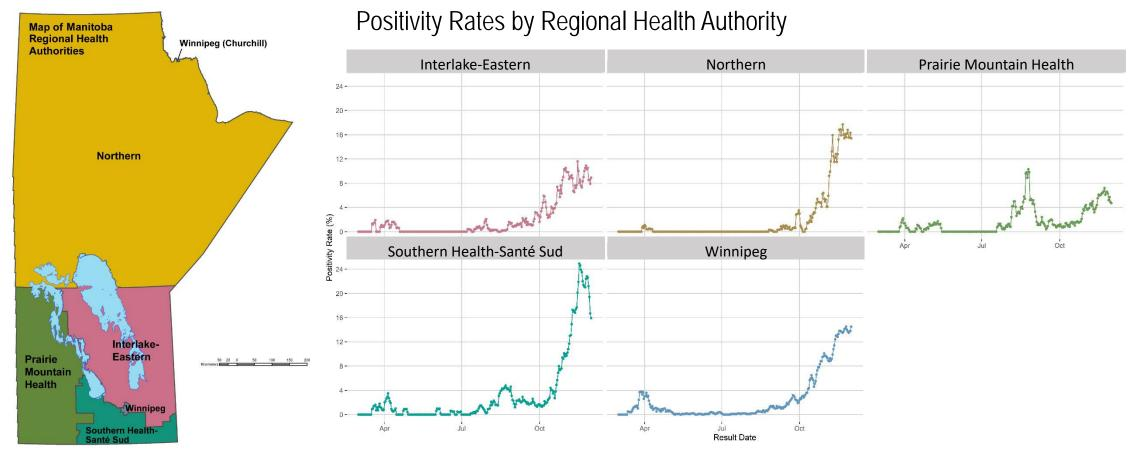


An unsustainable curve





COVID trending too high in all regions



Information up to November 30, 2020



A tragic impact on Manitobans of every age

COVID Related Manitoba Deaths by Age

<u>ŤŤŤŤŤŤŤŤŤŤŤŤŤŤŤŤŤŤŤŤŤŤŤŤŤŤŤŤŤŤŤŤŤŤŤŤ</u> Ť	Deaths by age group			
ŢŢŢŢŢŢŢŢŢŢŢŢŢŢŢŢŢŢŢŢŢŢŢŢŢŢŢŢŢŢŢŢŢŢŢŢŢŢ	0-9	1	50-59	15
<u>, , , , , , , , , , , , , , , , , , , </u>	10-19	0	60-69	34
ŢŢŢŢŢŢŢŢŢŢŢŢŢŢŢŢŢŢŢŢŢŢŢŢŢŢŢŢŢŢŢŢŢŢŢŢŢŢ	20-29	0	70-79	69
<u>ŤŤŤŤŤŤŤŤŤŤŤŤŤŤŤŤŤŤŤŤŤŤŤŤŤŤŤŤŤŤŤŤŤŤŤŤŤ</u>	30-39	3	80-89	122
ŢŢŢŢŢŢŢŢŢŢŢŢŢŢŢŢŢŢŢŢŢŢŢŢŢŢŢŢŢŢŢŢŢŢŢŢŢŢ	40-49	8	90+	81



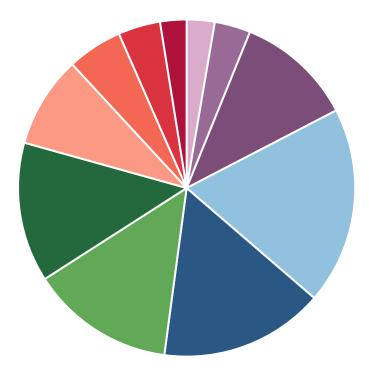
A significant spike in deaths last month

COVID Related Manitoba Deaths by Month





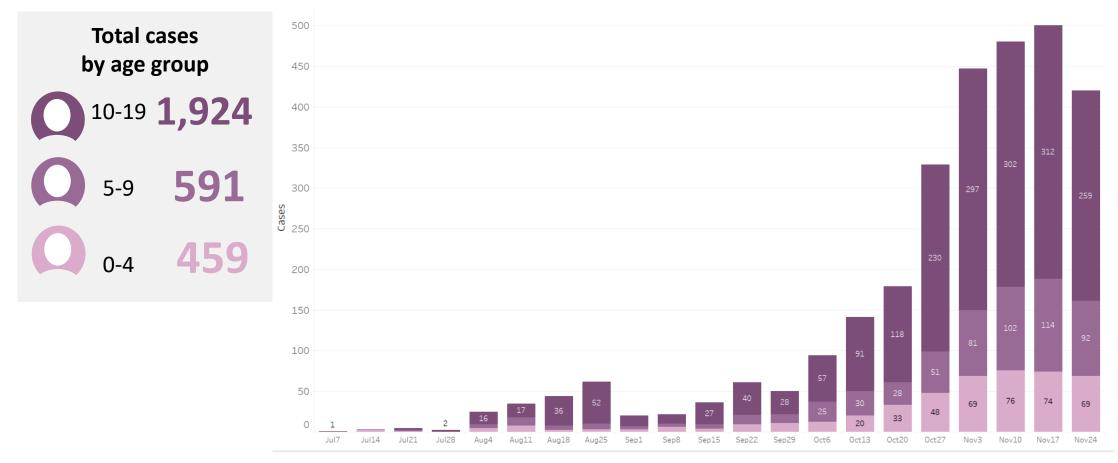
Cases Broken Down by Age Group



Cases by age group							
0-5	456	30-39	2,703	70-79	906		
5-9	591	40-49	2,362	80-89	693		
10-19	1,924	50-59	2,296	90+	433		
20-29	3,240	60-69	1,503				



New COVID Cases in Children (Age 0-19)





1000	1000	1000	100	(and the second s
1000	10,000	100	100	1000
nnpnn	n n p n n			nnpnn
]688	1000	[101	100	100
			n n p n n	
1000	1000	1.00	[utit	1.00
1000	1000	[1010		1000
			n n H n n	
1000	[up10	[utt] (10)	[utt
		ar ar H ar ar Jan	an an El an an	an an bhan an Jan
ja Jan ja				

No evidence of significant in-school transmission

Schools with Evidence of In-School Transmission

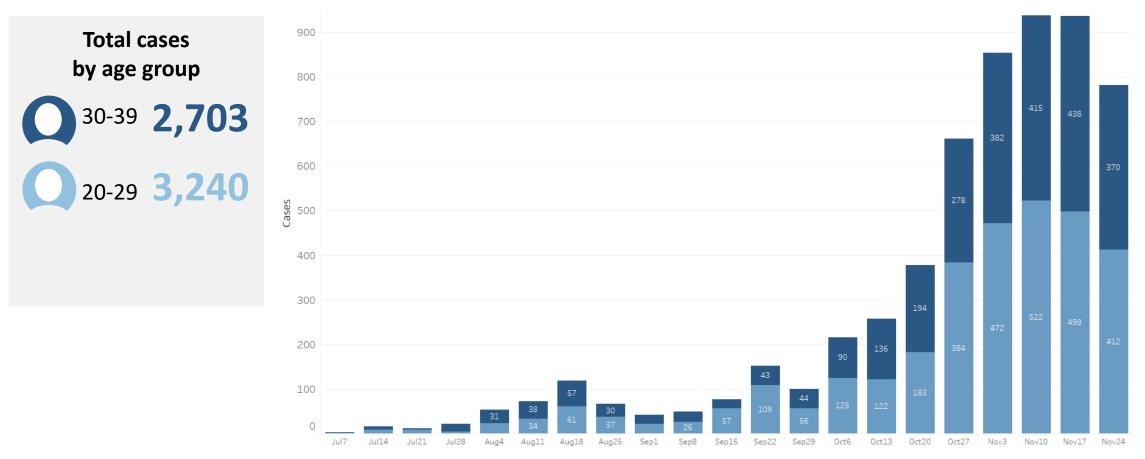
802

6

Total public and independent schools



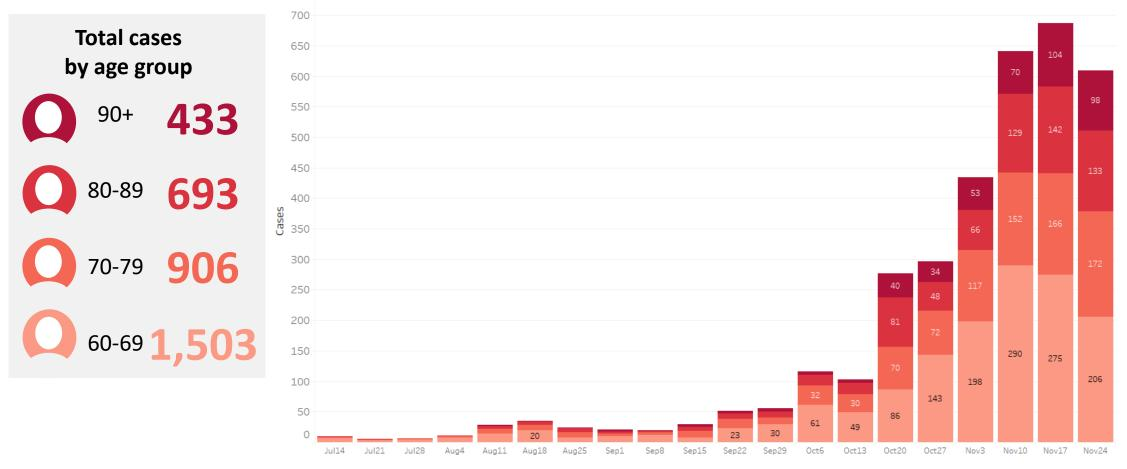
New COVID Cases in Young Adults (Age 20-39)



Epi week information includes cases up to and including the week of Nov. 24-30

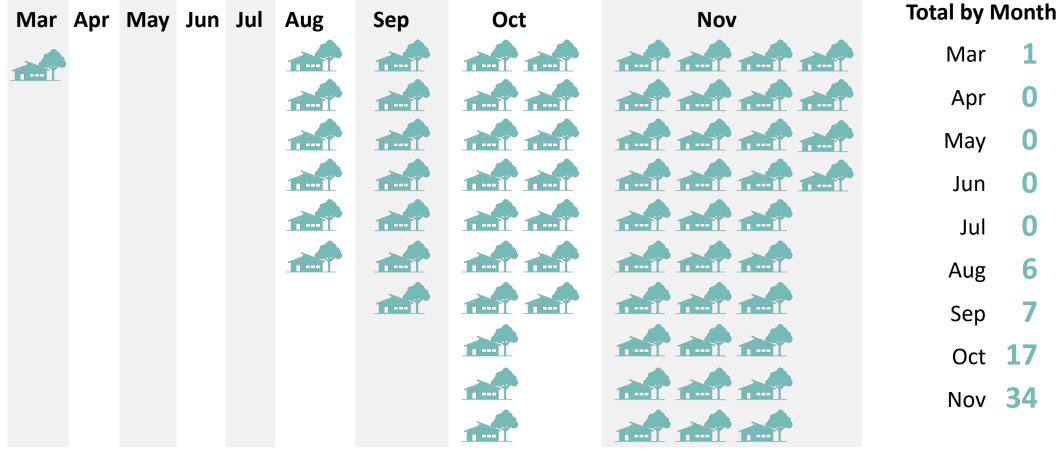


New COVID Cases in Seniors (60+)





Outbreaks in Personal Care Homes and Long Term Care

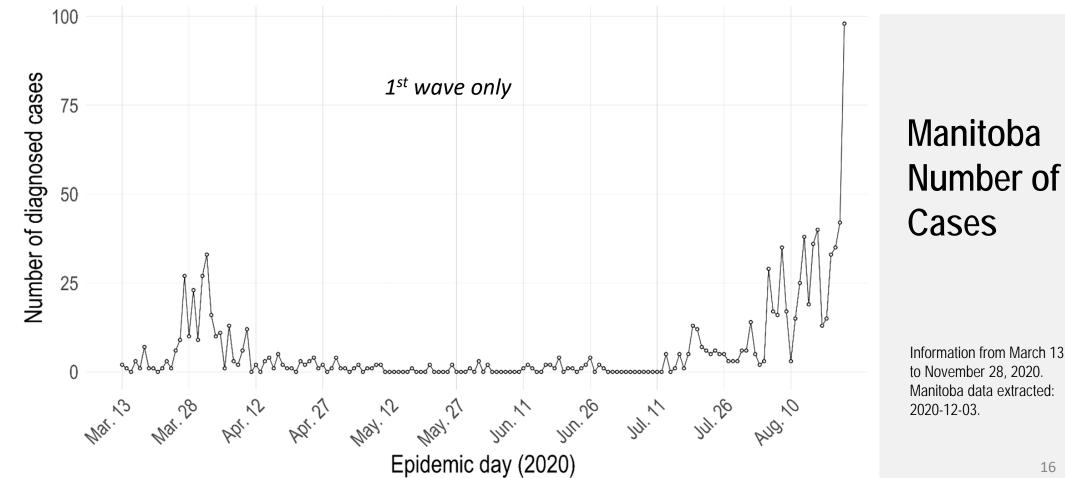




COVID-19 MODELLING

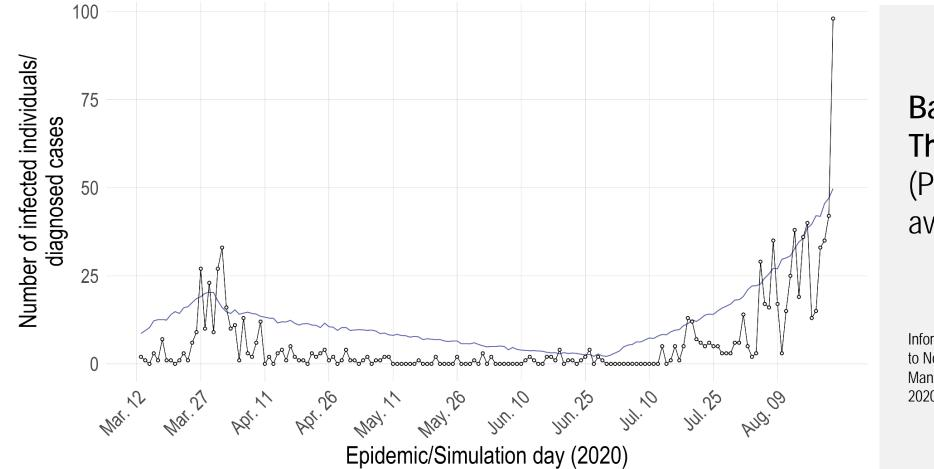


Manitoba's model begins with real Manitoba data





Model then projects total cases

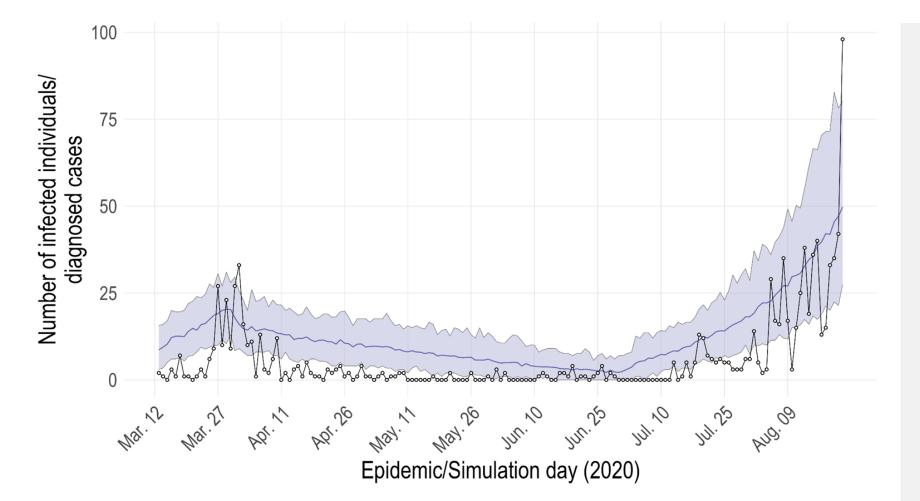


Baseline – The First Wave (Projected Cases average)

Information from March 13 to November 28, 2020. Manitoba data extracted: 2020-12-03.



Projected cases are extended to a possible range for the model



Baseline – The First Wave (Projected Range of cases)

Information from March 13 to November 28, 2020. Manitoba data extracted: 2020-12-03.



Simulation Scenarios and Projections

Scenario 1 - Extreme

Minimal restrictions and poor compliance lead to a rapid rise in cases.

Scenario 2 - Severe

Some restrictions and poor compliance lead to increased cases.

Scenario 3 - Moderate

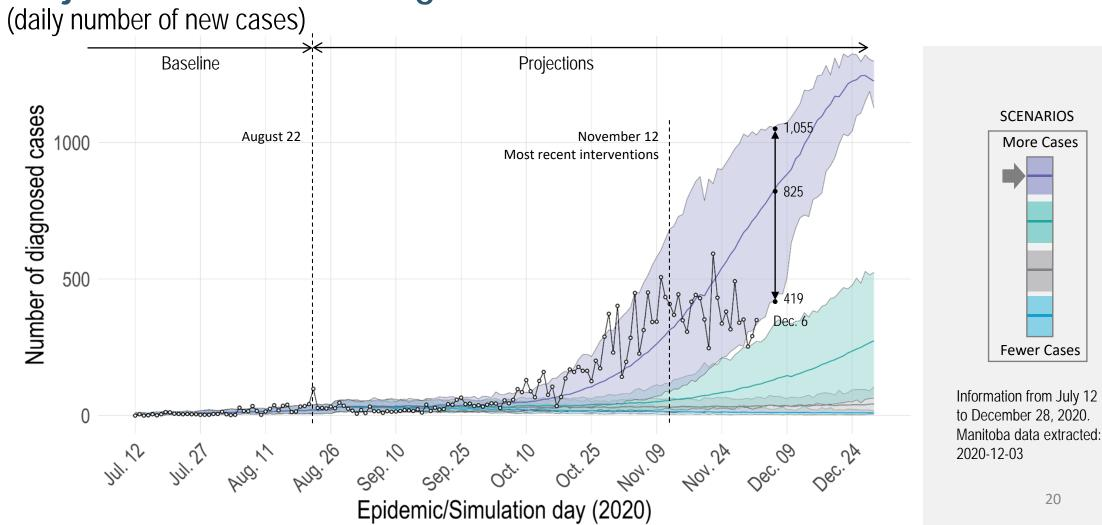
More restrictions and good compliance lead to manageable case numbers.

Scenario 4 - Controlled

Full restrictions and good compliance (lockdowns) lead to reduced cases.



Projected Number of Diagnosed Cases in Different Scenarios





COVID-19 and the Health-Care System



Admissions

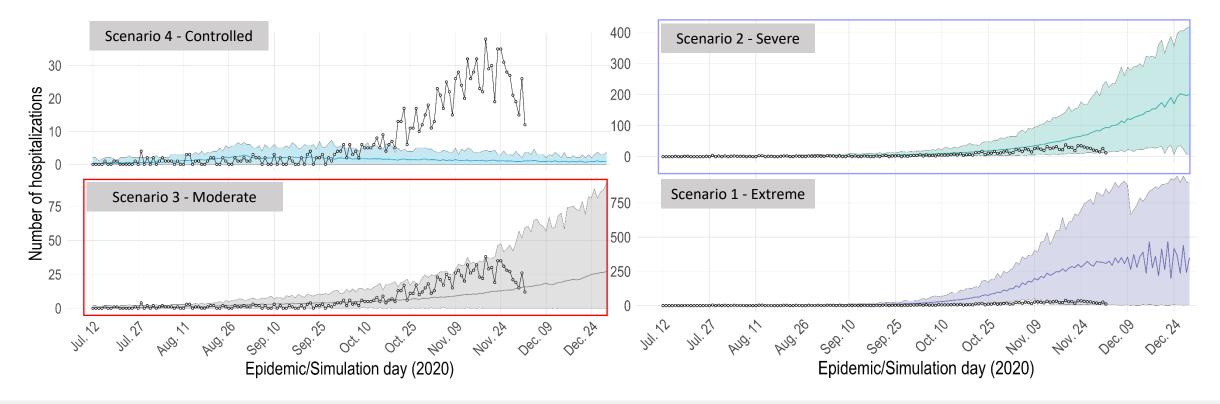
Occupancy

Clinical Beds

ICU



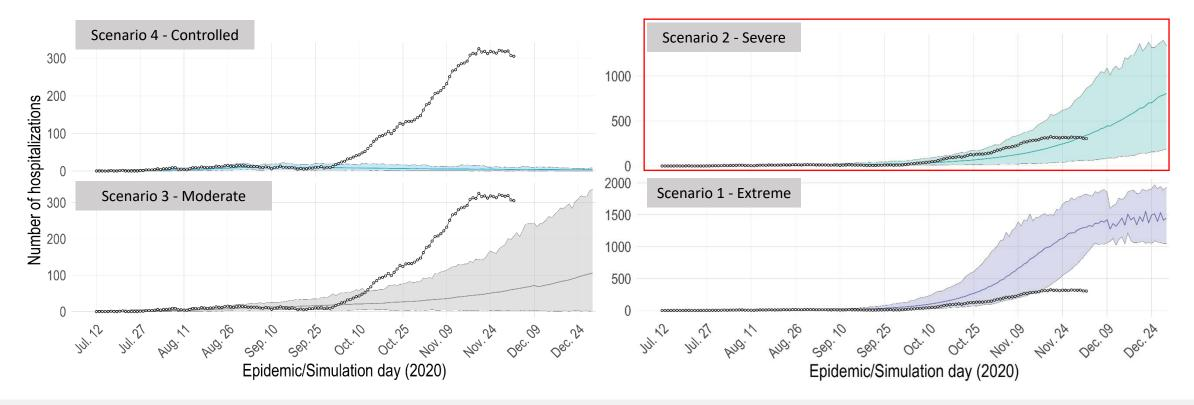
Hospital admissions tracking against Scenario 3 (moderate) Incident Number of Hospitalizations (daily number of admissions to clinical beds)



Information from March 13 to December 31, 2020. Manitoba data extracted: 2020-12-03.



Hospital occupancy tracking against Scenario 2 (severe) Prevalent Number of Hospitalizations (clinical bed occupancy)



Information from March 13 to December 31, 2020. Manitoba data extracted: 2020-12-03.

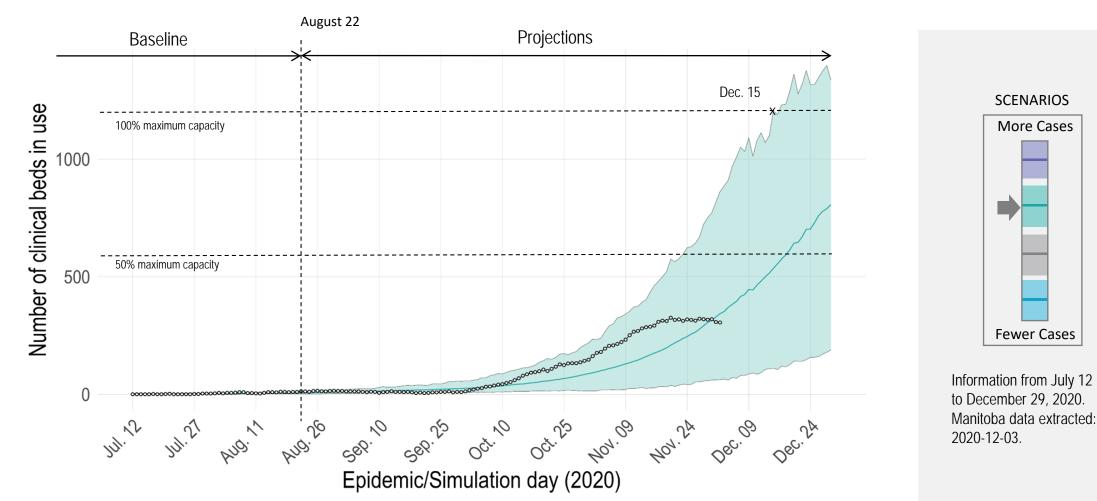


We have expanded hospital capacity to address this demand



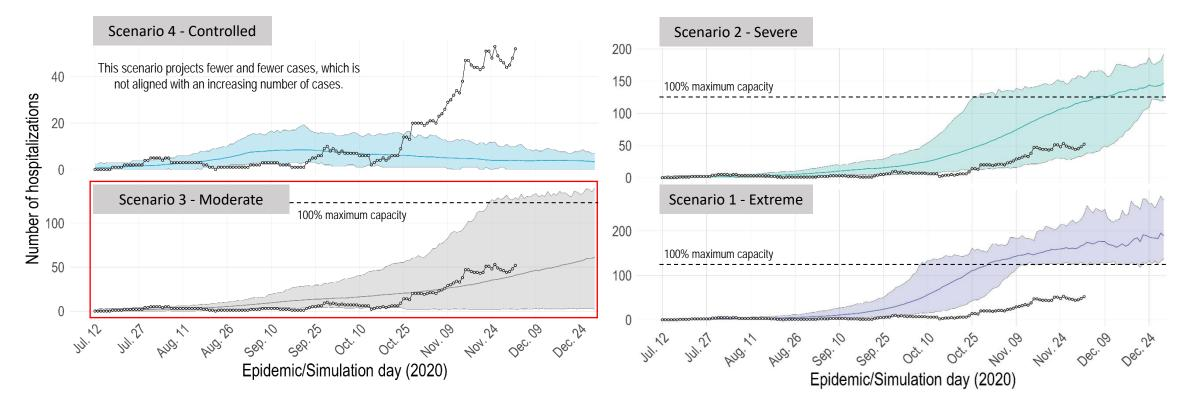


Projections of Clinical Bed Use for COVID-19 Alone





ICU admissions tracking against Scenario 3 (moderate) Prevalent Number of ICU Admissions (ICU occupancy)



Information from March 13 to December 31, 2020. Manitoba data extracted: 2020-12-03.



We have expanded ICU capacity to address this demand

March 2020

Adult Intensive Care Hospital Beds November 2020



Maximum Capacity

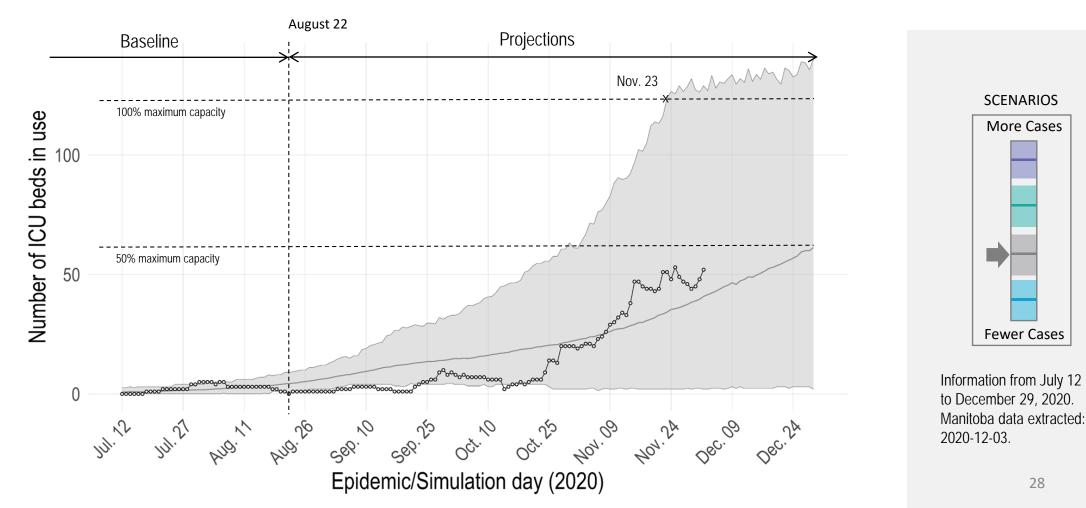
240%

Adult Intensive Care Hospital Beds

Of Baseline



Projections of ICU Occupancy for COVID-19 Alone





Manitoba has taken strong action



- Implemented New Public Health Restrictions
- Increased Health System Capacity
- Introduced New Programs to Support Manitobans



manitoba.ca/covid19